

YPF

1st QUARTER 2021 **EARNINGS WEBCAST**

MAY 11TH, 2021



Safe harbor statement under the U.S. Private Securities Litigation Reform Act of 1995 (the "Private Securities Litigation Reform Act").

This document contains statements that YPF believes constitute forward-looking statements under within the meaning of the Private Securities Litigation Reform Act.

These forward-looking statements may include statements regarding the intent, belief, plans, current expectations or objectives of YPF and its management, including statements with respect to YPF's future financial condition, financial, operating, reserve replacement and other ratios, results of operations, business strategy, geographic concentration, business concentration, production and marketed volumes and reserves, as well as YPF's plans, expectations or objectives with respect to future capital expenditures, investments, expansion and other projects, exploration activities, ownership interests, divestments, cost savings and dividend payout policies. These forward-looking statements may also include assumptions regarding future economic and other conditions, such as future crude oil and other prices, refining and marketing margins and exchange rates. These statements are not guarantees of future performance, prices, margins, exchange rates or other events and are subject to material risks, uncertainties, changes and other factors which may be beyond YPF's control or may be difficult to predict.

YPF's actual future financial condition, financial, operating, reserve replacement and other ratios, results of operations, business strategy, geographic concentration, business concentration, production and marketed volumes, reserves, capital expenditures, investments, expansion and other projects, exploration activities, ownership interests, divestments, cost savings and dividend payout policies, as well as actual future economic and other conditions, such as future crude oil and other prices, refining margins and exchange rates, could differ materially from those expressed or implied in any such forward-looking statements. Important factors that could cause such differences include, but are not limited to, oil, gas and other price fluctuations, supply and demand levels, currency fluctuations, direction, directi

Except as required by law, YPF does not undertake to publicly update or revise these forward-looking statements even if experience or future changes make it clear that the projected performance, conditions or events expressed or implied therein will not be realized.

These materials do not constitute an offer to sell or the solicitation of any offer to buy any securities of YPF S.A. in any jurisdiction. Securities may not be offered or sold in the United States absent registration with the SEC or an exemption from such registration.

Cautionary Note to U.S. Investors — The United States SEC permits oil and gas companies, in their filings with the SEC, to separately disclose proved, probable and possible reserves that a company has determined in accordance with the SEC rules. We may use certain terms in this presentation, such as resources, that the SEC's guidelines strictly prohibit us from including in filings with the SEC. U.S. Investors are urged to consider closely the disclosure in our Form 20-F, File No. 1-12102 available on the SEC website www.sec.gov.

Our estimates of EURs, included in our Development Costs, are by their nature more speculative than estimates of proved, probable and possible reserves and accordingly are subject to substantially greater risk of being actually realized, particularly in areas or zones where there has been limited history. Actual locations drilled and quantities that may be ultimately recovered from our concessions will differ substantially. Ultimate recoveries will be dependent upon numerous factors including actual encountered geological conditions and the impact of future oil and gas pricing.

Unless otherwise indicated, the calculation of the main financial figures in U.S. dollars is derived from the calculation of the consolidated financial results expressed in Argentine pesos using the average exchange rate for each period. From 1Q 2019 onwards, the calculation of the main financial figures in U.S. dollars is derived from the sum of: (1) YPF S.A. individual financial results expressed in Argentine pesos divided by the average exchange rate of the period and (2) the financial results of YPF S.A.'s subsidiaries expressed in Argentine pesos divided by the exchange rate at the end of period.





REVENUES

US\$ **2,648mn**

-7% Y/Y +17% Q/Q

- (1) FCF = Cash flow from Operations less capex (Investing activities), M&A (Investing activities), and interest and leasing payments (Financing activities).
- (2) Adjusted EBITDA for 1Q20 includes stand-by costs for US\$17 million and excludes acceleration of promote of Schlumberger's stake in Bandurria Sur for US\$104 million.
- (3) Downstream calculations exclude holding results from crude oil at transfer price of US\$(156) million in 1Q20, US\$51 million in 4Q20, and US\$108 million in 1Q21, which where included in Corporate & Eliminations.
- (4) Adjusted EBITDA for 1Q21 includes stand-by costs for US\$29 million.

ADJ. EBITDA

US\$ **767mn**

-10% Y/Y +318% Q/Q OPERATING INCOME

US\$ **78mn**

-68% Y/Y -86% Q/Q CAPEX

US\$ **487mn**

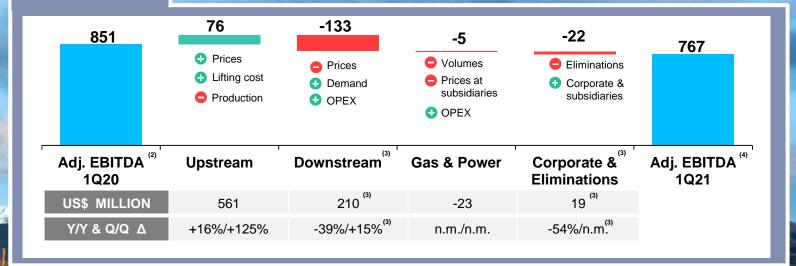
-19% Y/Y -9% Q/Q FCF⁽¹⁾

US\$ **284mn**

N.M. Y/Y +56% Q/Q **NET DEBT**

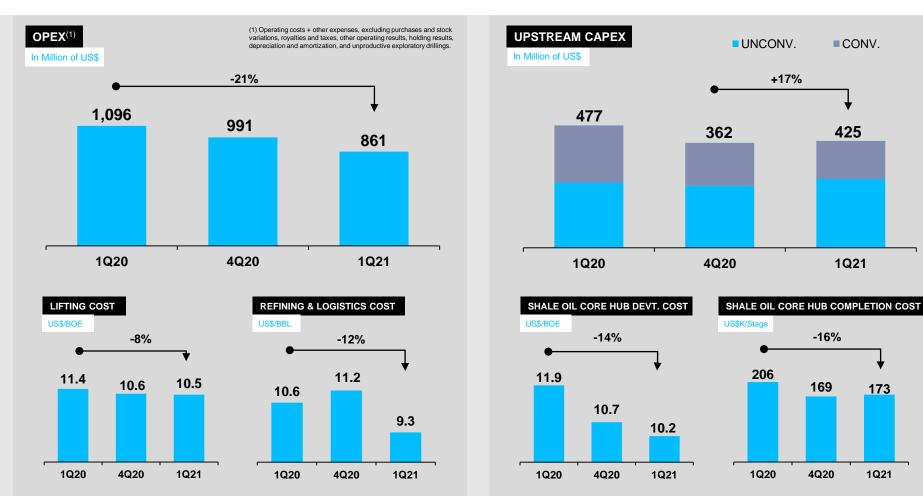
6,752mn

US\$(888)mn Y/Y US\$(324)mn Q/Q



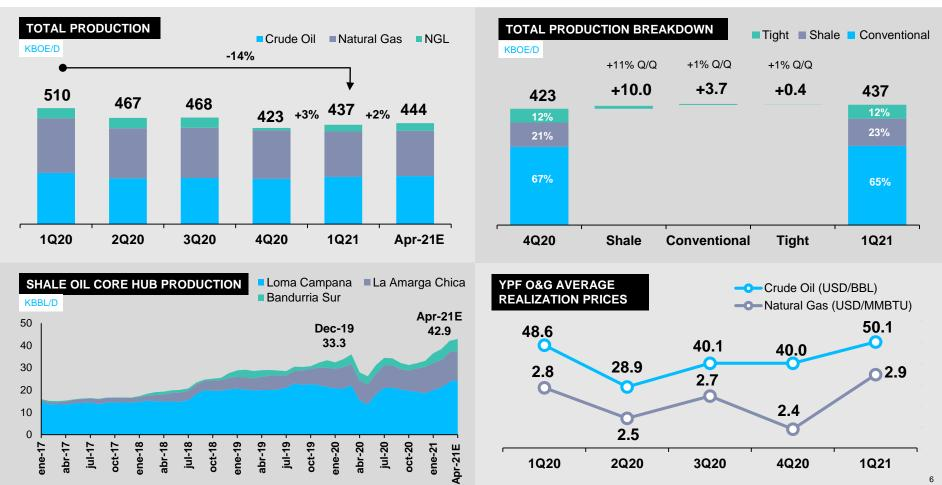
COST EFFICIENCIES CONTINUED SUPPORTING RESULTS BOTH AT THE UPSTREAM AND DOWNSTREAM SEGMENTS YPF



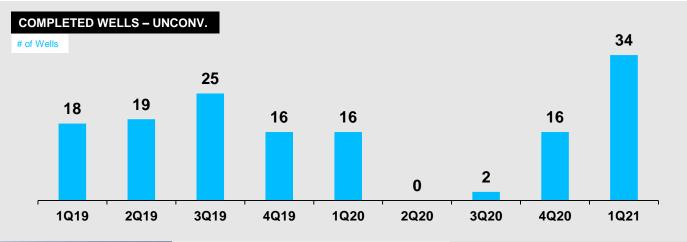


UPSTREAM BENEFITED FROM AN EXPANSION IN PRODUCTION AND A BETTER PRICING ENVIRONMENT



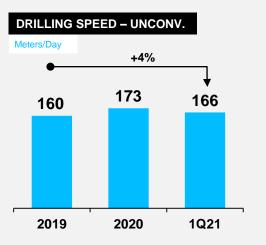


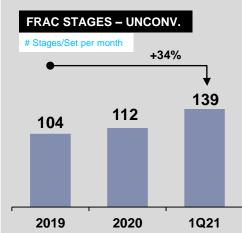


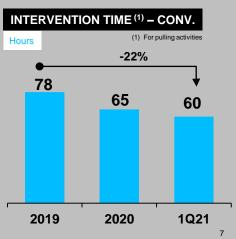






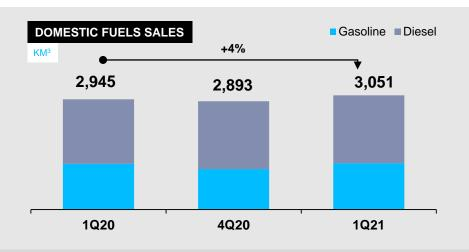


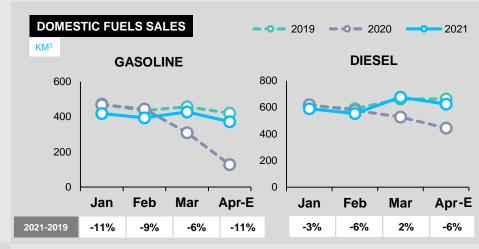


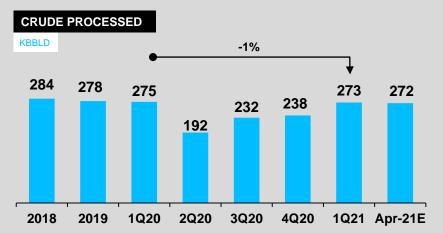


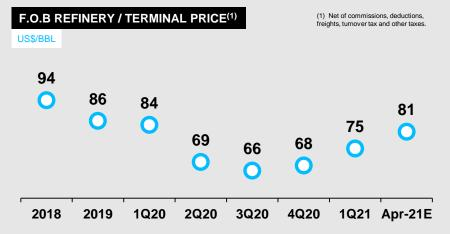
DEMAND FOR REFINED PRODUCTS IS CLOSE TO PRE-PANDEMIC LEVELS



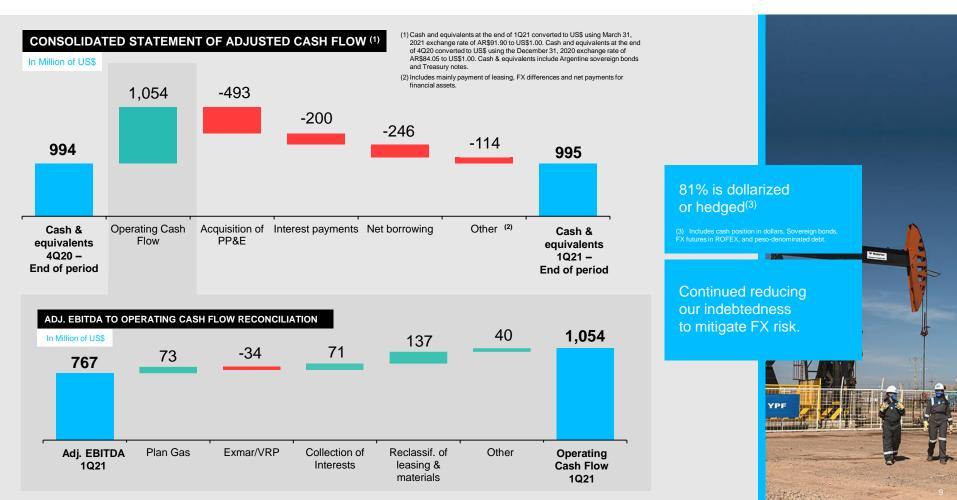




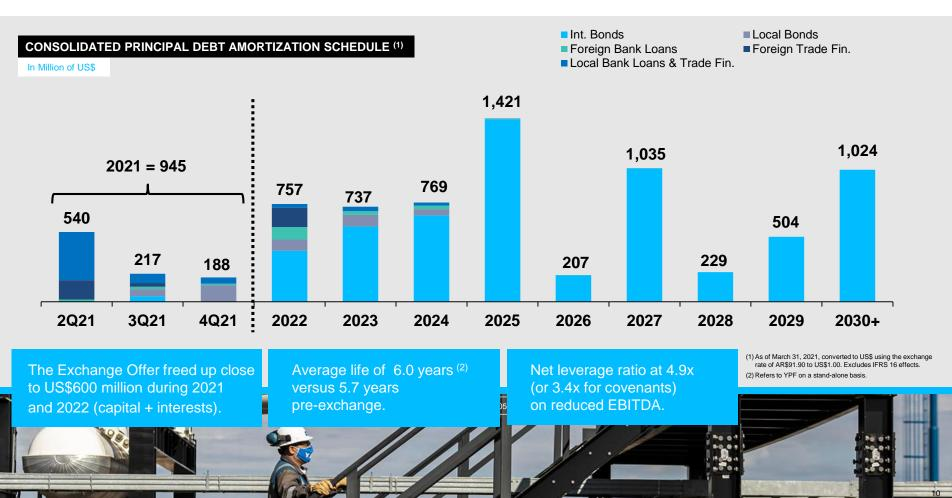


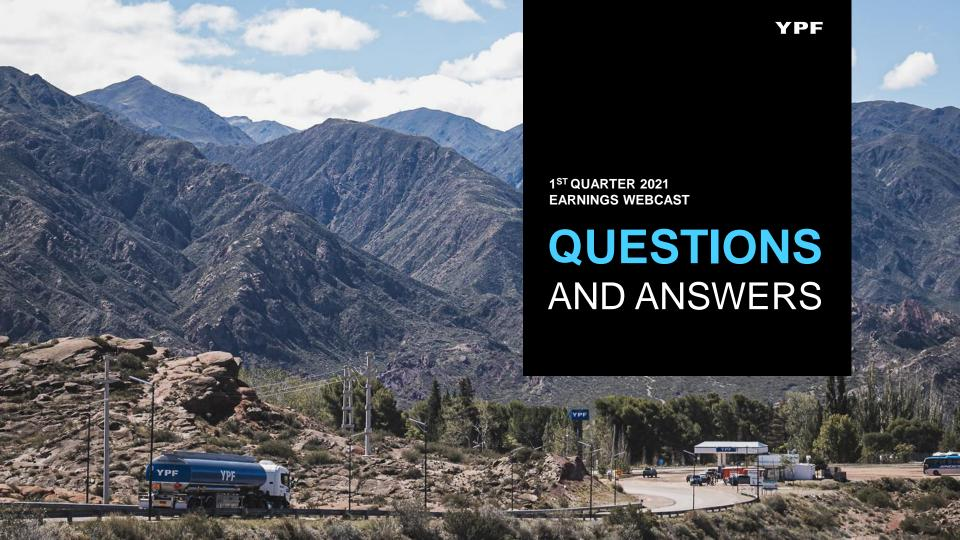












YPF YPF INVESTOR CENTER